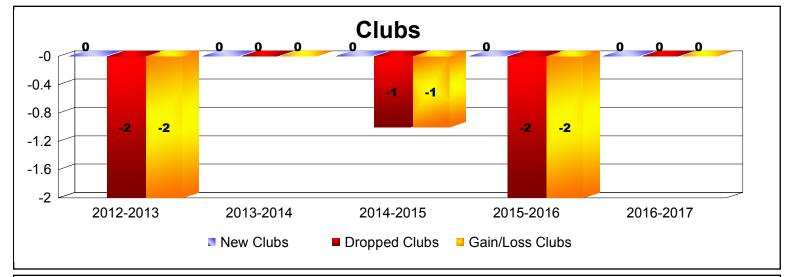
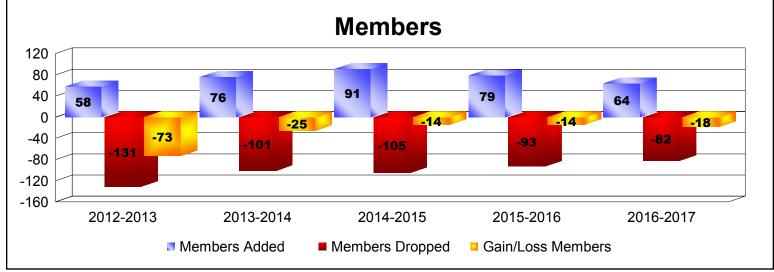
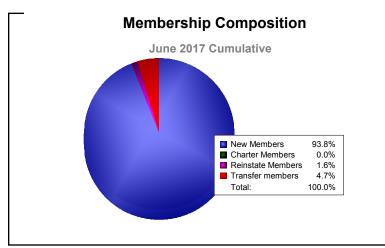
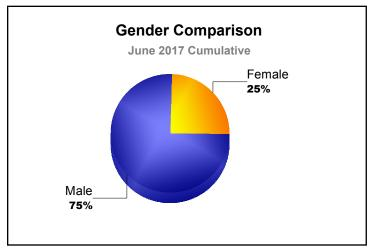
District 38 I As of June 2017 Cumulative

| Year | New Clubs | Dropped Clubs | Gain/ Loss Clubs | New Members | Charter Members | Reinstate Members | Transfer Members | Total Member Added | Total Members Dropped | Gain/ Loss Members |
|-----------|--------------|------------------|------------------------|----------------|--------------------|----------------------|---------------------|--------------------------|-----------------------------|--------------------------|
| 2012-2013 | 0 | -2 | -2 | 51 | 0 | 4 | 3 | 58 | -131 | -73 |
| 2013-2014 | 0 | 0 | 0 | 71 | 1 | 2 | 2 | 76 | -101 | -25 |
| 2014-2015 | 0 | -1 | -1 | 83 | 2 | 2 | 4 | 91 | -105 | -14 |
| 2015-2016 | 0 | -2 | -2 | 73 | 0 | 1 | 5 | 79 | -93 | -14 |
| 2016-2017 | 0 | 0 | 0 | 60 | 0 | 1 | 3 | 64 | -82 | -18 |
| Average | 0 | -1 | -1 | 68 | 1 | 2 | 3 | 74 | -102 | -29 |









MBR0065 Page 1 of 1 7/21/2017 12:52:55PM